

# University of Victoria Course Experience Survey Survey Summary Results: Fall 2012

| Course: CSC 110  | Section: AC    | )1     | Instructor:         | CELINA BERG | G           |            |       |      |        |
|--|----------------|--------|---------------------|-------------|-------------|------------|-------|------|--------|
| Dept/Faculty: Computer Science, Faculty of Engineering     |                |        | Enrolment: 1        | 111         | Rate of R   | esponse:   | 39.6% |      |        |
| I Instructor's Teaching - Students' Ratings on the Followi | ng Statements: |        |                     |             |             |            |       |      |        |
| Statement  |                | % Res  | oonse to Scale Rati | ings        |             | Total # of |       |      |        |
|  | 1=Very Poor    | 2=Poor | 3=Adequate          | 4=Good      | 5=Excellent | Resp.      | Mean  | SD   | Median |
| 1. The instructor was prepared for course sessions.        | 0%             | 0%     | 9%                  | 32%         | 59%         | 44         | 4.50  | 0.66 | 5.0    |
| 2 The instructor's evaluations of concents were clear      | 0%             | 0%     | 16%                 | /11%        | 12%         | 11         | 1 27  | 0 72 | 4.0    |

| 2. The instructor's explanations of concepts were clear.                   | 0% | 0% | 16% | 41% | 43% | 44 | 4.27 | 0.73 | 4.0 |
|--|----|----|-----|-----|-----|----|------|------|-----|
| 3. The instructor motivated you to learn in this course.                   | 2% | 5% | 16% | 39% | 39% | 44 | 4.07 | 0.97 | 4.0 |
| 4. Instructor was available to answer questions or provide assistance.     | 0% | 0% | 5%  | 25% | 70% | 44 | 4.66 | 0.57 | 5.0 |
| 5. Instr. ensured that assign./tests were returned within reasonable time. | 0% | 2% | 9%  | 34% | 55% | 44 | 4.41 | 0.76 | 5.0 |
| 6. Instr. was helpful in providing feedback to improve learning in course. | 0% | 7% | 18% | 34% | 41% | 44 | 4.09 | 0.94 | 4.0 |
| 7. The instructor demonstrated respect for students and their ideas.       | 0% | 0% | 2%  | 25% | 73% | 44 | 4.70 | 0.51 | 5.0 |
| 8. Overall, the instructor was effective in this course.                   | 0% | 2% | 9%  | 34% | 55% | 44 | 4.41 | 0.76 | 5.0 |
|  |    |    |     |     |     |    |      |      |     |

## II Course Design - Students' Ratings on the Following Statements:

| Statement   | % Response to Scale Ratings |        |            |        |             | Total # of |      |      |        |
|---|-----------------------------|--------|------------|--------|-------------|------------|------|------|--------|
|   | 1=Very Poor                 | 2=Poor | 3=Adequate | 4=Good | 5=Excellent | Resp.      | Mean | SD   | Median |
| 9. The course structure, goals and requirements were clear.             | 0%                          | 2%     | 18%        | 48%    | 32%         | 44         | 4.09 | 0.77 | 4.0    |
| 10. The materials provided for learning the course content were clear.  | 0%                          | 2%     | 27%        | 45%    | 25%         | 44         | 3.93 | 0.79 | 4.0    |
| 11. The assigned work helped your understanding of the course content.  | 0%                          | 2%     | 12%        | 26%    | 60%         | 43         | 4.44 | 0.80 | 5.0    |
| 12. Course provided opportunities to engage with the course material.   | 2%                          | 0%     | 18%        | 45%    | 34%         | 44         | 4.09 | 0.86 | 4.0    |
| 13. The methods of assessment used to evaluate your learning were fair. | 0%                          | 14%    | 19%        | 37%    | 30%         | 43         | 3.84 | 1.02 | 4.0    |
| 14. The course provided relevant skills and information.                | 2%                          | 7%     | 18%        | 36%    | 36%         | 44         | 3.98 | 1.02 | 4.0    |
| 15. Overall, the course offered an effective learning experience.       | 0%                          | 0%     | 18%        | 34%    | 48%         | 44         | 4.30 | 0.76 | 4.0    |

### **III Statements About The Students:**

| .6. My primary reason for taking the course:                      |                  |            |                |                      |                      |            |
|---|------------------|------------|----------------|----------------------|----------------------|------------|
|   |                  | Interest   | Program        | <b>Reputation of</b> | <b>Reputation of</b> | Timetable  |
|   |                  |            | Requirement    | Instructor           | Course               | Fit        |
|   | Number:          | 9          | 26             | 0                    | 0                    | 2          |
|   |                  |            |                |                      |                      |            |
| .7. The approximate number of classes or labs that I did not atte | nd:              |            |                |                      |                      |            |
|   |                  | < 3        | 3 - 10         | 11 - 20              | >20                  | n/a        |
|   | Number:          | 25         | 8              | 1                    | 1                    | 6          |
|   |                  |            |                |                      |                      |            |
| 8. Relative to other courses I have taken at UVic, the workload i | n this course wa | as:        |                |                      |                      |            |
|   |                  | Extremely  | Somewhat Heavy | Average              | Somewhat             | Extremely  |
|   |                  |            |                |                      |                      |            |
|   |                  | Heavy      |                |                      | Light                | Light      |
|   | Number:          | Heavy<br>6 | 10             | 20                   | Light<br>3           | Light<br>2 |
|   | Number:          |            | 10             | 20                   |                      |            |
| .9. The approximate number of hours per week I spent studying     |                  | 6          |                | 20                   |                      |            |
| 9. The approximate number of hours per week I spent studying      |                  | 6          |                | 20<br>2 <= 5         |                      |            |

|         | Decreased | Stayed the same | Increased |
|---------|-----------|-----------------|-----------|
| Number: | 4         | 10              | 27        |

#### **IV Additional Statements:**

| Statement | % Response to Scale Ratings |    |     |     |     | Total # of |
|-----------|-----------------------------|----|-----|-----|-----|------------|
|           | 1                           | 2  | 3   | 4   | 5   | Resp.      |
| 21.       | 0%                          | 2% | 5%  | 27% | 66% | 41         |
| 22.       | 0%                          | 0% | 17% | 24% | 59% | 41         |
| 23.       | 2%                          | 5% | 7%  | 27% | 59% | 41         |
| 24.       | 0%                          | 9% | 17% | 26% | 48% | 23         |
| 25.       | 0%                          | 5% | 37% | 5%  | 53% | 19         |

Learning and Teaching Centre December 21, 2012

• **10** 5



Course: <u>CSC 110</u> (eg. COM 205) Section: AOI

Instructor: Celina Berg

Comments will be made available to the instructors, after grades are finalized, to assist the instructor in improving instruction and the course. Your comments are intended to be anonymous – no personal identification is necessary.

Wherever possible, please use specific examples or suggestions.

Please enter 'X' in boxes, if applicable

I was satisfied with this course and have no detailed comments.

What strengths did this instructor demonstrate that helped you to learn in this course? - went over Slides very detailed

Please provide specific suggestions as to how the instructor could have helped you learn more effectively.

- provide study guider of what the multering will cover exactly

What are the main strengths of this course?

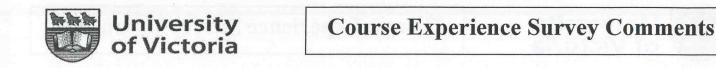
- teaches how to basic program java.

Please provide specific suggestions as to how this course could be improved.

-have more material taught in labs more regarding assignments

Continue on the back of the page with further comments

Thank you for your comments!



Course: <u>SC 110</u> Section: \_\_\_\_\_

Instructor: Celina

Comments will be made available to the instructors, after grades are finalized, to assist the instructor in improving instruction and the course. Your comments are intended to be anonymous – no personal identification is necessary.

Wherever possible, please use specific examples or suggestions.

Please enter 'X' in boxes, if applicable

I was satisfied with this course and have no detailed comments.

What strengths did this instructor demonstrate that helped you to learn in this course?

Patience, well explained & how to do it

Please provide specific suggestions as to how the instructor could have helped you learn more effectively.

Instructor assumed the lad montedge of comp Sei a Sometimes and be brushed over topotet 8 things

What are the main strengths of this course?

good help center and teachers

Please provide specific suggestions as to how this course could be improved.

teach to the people who don't thow comp sci, tes many know how to do java, but a lot of us don't. Not fair that if you can't get 10/10 on an arrighment Continue on the back of the page with further comments Thank you for your comments! because you didn't go above and beyond, Date of last revision: January 17, 2012 again alat of people are new



Course: <u>(SC110</u> (eg. COM 205)

Section: A01

Instructor: Celina Berg

Comments will be made available to the instructors, after grades are finalized, to assist the instructor in improving instruction and the course. Your comments are intended to be anonymous – no personal identification is necessary.

Wherever possible, please use specific examples or suggestions.

Please enter 'X' in boxes, if applicable

I was satisfied with this course and have no detailed comments.

What strengths did this instructor demonstrate that helped you to learn in this course?

Please provide specific suggestions as to how the instructor could have helped you learn more effectively.

I fond the amount of troing that was done in lectures was greessine ad the three could have be spit bitter with looking atthe cobe. also: char = Kar, like choracter, not char like chorcoal. printin = print line, not print lin. What are the main strengths of this course?

Please provide specific suggestions as to how this course could be improved.

Overally rest source Celia!

Continue on the back of the page with further comments

Thank you for your comments!



Course: CSC110 (eg. COM 205) Section: A01

Instructor: Celina

Comments will be made available to the instructors, after grades are finalized, to assist the instructor in improving instruction and the course. Your comments are intended to be anonymous - no personal identification is necessary.

Wherever possible, please use specific examples or suggestions.

Please enter 'X' in boxes, if applicable

I was satisfied with this course and have no detailed comments.

What strengths did this instructor demonstrate that helped you to learn in this course?

Please provide specific suggestions as to how the instructor could have helped you learn more effectively.

What are the main strengths of this course?

Please provide specific suggestions as to how this course could be improved.

Make assignments due and given at the same time for everyone

Continue on the back of the page with further comments

Thank you for your comments!



Course: <u>CSC || 0</u> (eg. COM 205)

Section: <u>A O 1</u>

Instructor: Celman Berg

Comments will be made available to the instructors, after grades are finalized, to assist the instructor in improving instruction and the course. Your comments are intended to be anonymous – no personal identification is necessary.

Wherever possible, please use specific examples or suggestions.

Please enter 'X' in boxes, if applicable



I was satisfied with this course and have no detailed comments.

What strengths did this instructor demonstrate that helped you to learn in this course?

The instructor knows her stuff

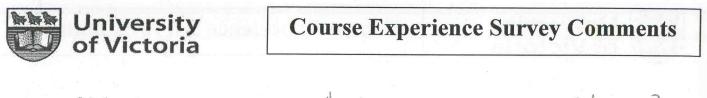
Please provide specific suggestions as to how the instructor could have helped you learn more effectively.

What are the main strengths of this course?

Please provide specific suggestions as to how this course could be improved.

Continue on the back of the page with further comments

Thank you for your comments!



Course: <u>CSC (10</u> (eg. COM 205)

Section: <u>A01</u> Instructor: <u>Celina Berg</u>

Comments will be made available to the instructors, after grades are finalized, to assist the instructor in improving instruction and the course. Your comments are intended to be anonymous – no personal identification is necessary.

Wherever possible, please use specific examples or suggestions.

Please enter 'X' in boxes, if applicable

I was satisfied with this course and have no detailed comments.

What strengths did this instructor demonstrate that helped you to learn in this course?

Please provide specific suggestions as to how the instructor could have helped you learn more effectively.


What are the main strengths of this course?

Please provide specific suggestions as to how this course could be improved.

This course is too hard for students who didn't take any computer course before!

Continue on the back of the page with further comments

Thank you for your comments!



| Course: (5C 110 | Section: | ADIZ | Instructor: | celina          | berg |
|-----------------|----------|------|-------------|-----------------|------|
| (eg. COM 205)   |          |      |             | Children Da son |      |

Comments will be made available to the instructors, after grades are finalized, to assist the instructor in improving instruction and the course. Your comments are intended to be anonymous – no personal identification is necessary.

Wherever possible, please use specific examples or suggestions.

Please enter 'X' in boxes, if applicable

I was satisfied with this course and have no detailed comments.

What strengths did this instructor demonstrate that helped you to learn in this course? Enthusiq stic and passionale. Answered Questions well

Please provide specific suggestions as to how the instructor could have helped you learn more effectively.

What are the main strengths of this course?

Please provide specific suggestions as to how this course could be improved.

As some one with expenience with programming I felt like a course that covers Java Syntax and moves on to advanced topics more rapidly would be benecicial

Continue on the back of the page with further comments

Thank you for your comments!

University **Course Experience Survey Comments** of Victoria Course: <u>CSC \\O</u> (eg. COM 205) Section: <u>AO</u> Instructor: Celina Comments will be made available to the instructors, after grades are finalized, to assist the instructor in improving instruction and the course. Your comments are intended to be anonymous – no personal identification is necessary. Wherever possible, please use specific examples or suggestions. Please enter 'X' in boxes, if applicable I was satisfied with this course and have no detailed comments. What strengths did this instructor demonstrate that helped you to learn in this course? ouse of slidez and writing on the poord. Please provide specific suggestions as to how the instructor could have helped you learn more effectively. • hand we man work sheets. have all notes online, such as ones we write in class. What are the main strengths of this course?

· assignmentes

Please provide specific suggestions as to how this course could be improved.

· group projects should be done. · allow a free propram assignment. quident chooses what to do w/ guidelines

Thank you for your comments!

Date of last revision: January 17, 2012

Continue on the back of the page with further comments

velds to be



Course: <u>CSC 110</u> (eg. COM 205)

Section: AOI

Instructor: Celina Berg

Comments will be made available to the instructors, after grades are finalized, to assist the instructor in improving instruction and the course. Your comments are intended to be anonymous – no personal identification is necessary.

Wherever possible, please use specific examples or suggestions.

Please enter 'X' in boxes, if applicable

I was satisfied with this course and have no detailed comments.

What strengths did this instructor demonstrate that helped you to learn in this course? Willing to interact with students. Provided help when ashed Explandions were detailed thoroughly

Please provide specific suggestions as to how the instructor could have helped you learn more effectively.

Explorations often felt rushed. Instructor accessionally had to correct thomsalves which cauld cause confusion. Instructor seemed to lock instructional experience.

What are the main strengths of this course?

Provides bosic knowledge of programming. Lebs were VERY useful.

Please provide specific suggestions as to how this course could be improved.

Too wide a range of student experience. This led to dreadfully show lectures in the to ensure the location last-experienced students understand. Maybe allow challenging. dass? the

Continue on the back of the page with further comments

Thank you for your comments!



Course: <u>CSC 110</u> Section: <u>Ao(</u> (eg. COM 205)

Instructor: Caling Bergs

Comments will be made available to the instructors, after grades are finalized, to assist the instructor in improving instruction and the course. Your comments are intended to be anonymous – no personal identification is necessary.

Wherever possible, please use specific examples or suggestions.

Please enter 'X' in boxes, if applicable

I was satisfied with this course and have no detailed comments.

What strengths did this instructor demonstrate that helped you to learn in this course?

She had a lot of dime after class, even catside of office hours to help me. She always tried. In make the fighter it out instead of just siving the anguir which halped the glot! Please provide specific suggestions as to how the instructor could have helped you learn more effectively.

She helped one learn viry effectively and I don't see how she could do a better jub "

What are the main strengths of this course?

It mide me vailly appriciate how computers solve problems and make live cosir

Please provide specific suggestions as to how this course could be improved.

Do hat make assignment that is perfect only an 8/10 it is not fair!!!

Continue on the back of the page with further comments

Thank you for your comments!

| University<br>of Victoria   | <b>Course Experience Survey Comments</b>   |
|---|--|
| Course: $CSC1/D$ Section:<br>(eg. COM 205)  | A01 Instructor: Celina Bing  |
| Comments will be made available to the instructors,<br>the course. Your comments are intended to be anony | after grades are finalized, to assist the instructor in improving instruction and mous – no personal identification is necessary.  |
| Wherever possible, please use specific examples or s  | suggestions.   |
| Please enter 'X' in boxes, if applicable  |  |
|   | se and have no detailed comments.  |
| felt like she really crued that<br>dressed pressing questions.  | extremely clear in this course?<br>extremely clear and well paced.<br>I inderstood the content and always<br>As a woman in a male dominated<br>such an owthis astic i effective female |
| Please provide specific suggestions as to how   | the instructor could have helped you learn more effectively.   |
| the was excellent and (g  | envinely can't think if -  |

What are the main strengths of this course? interesting content

as

Please provide specific suggestions as to how this course could be improved.

Provide a rending list for chapters

Continue on the back of the page with further comments

Thank you for your comments!

University **Course Experience Survey Comments** of Victoria Course: <u>(SC 160</u> Section: <u>AO</u>] Instructor: <u>Celina Berg</u> Comments will be made available to the instructors, after grades are finalized, to assist the instructor in improving instruction and the course. Your comments are intended to be anonymous – no personal identification is necessary. Wherever possible, please use specific examples or suggestions. Please enter 'X' in boxes, if applicable I was satisfied with this course and have no detailed comments. What strengths did this instructor demonstrate that helped you to learn in this course? In ability to understand that not all of us had experience in programming and explaining Concepts in velatable ways Please provide specific suggestions as to how the instructor could have helped you learn more effectively. More time lect-ving and less giving us problem to do in class What are the main strengths of this course? gives a strong fundamental understanding of sava and programming in general

Please provide specific suggestions as to how this course could be improved.

Continue on the back of the page with further comments

Thank you for your comments!



Course: <u>CSC ND</u> (eg. COM 205)

Section:

Instructor: Berg

Comments will be made available to the instructors, after grades are finalized, to assist the instructor in improving instruction and the course. Your comments are intended to be anonymous – no personal identification is necessary.

Wherever possible, please use specific examples or suggestions.

Please enter 'X' in boxes, if applicable

I was satisfied with this course and have no detailed comments.

What strengths did this instructor demonstrate that helped you to learn in this course?

Dedication, offering as much of her personal time as was needed.

Please provide specific suggestions as to how the instructor could have helped you learn more effectively. A separate, online available, list of methods use ful for each assignment. A sort of running collection of functional rules that we had covered.

#### What are the main strengths of this course?


The subject and assignments appeal to people who are notwally inquizative, meaning those people would be intrinsically motivated to participate.

Please provide specific suggestions as to how this course could be improved.

More assignments, some of smaller size, and maybe only 2 large ones. It seemed that we suddenly went from zero to sixty.

Continue on the back of the page with further comments

Thank you for your comments!



| Course: | CS        | 10      |
|---------|-----------|---------|
| (       | o COM 205 | ()<br>( |

Section:

Instructor: Celing

Comments will be made available to the instructors, after grades are finalized, to assist the instructor in improving instruction and the course. Your comments are intended to be anonymous – no personal identification is necessary.

Wherever possible, please use specific examples or suggestions.

Please enter 'X' in boxes, if applicable

I was satisfied with this course and have no detailed comments.

What strengths did this instructor demonstrate that helped you to learn in this course?

potience, being prepared & cholessterding

Please provide specific suggestions as to how the instructor could have helped you learn more effectively.

didn't always explain a way I understood, for a Astyear Course, possibly first programity course for students need to stal with basis

What are the main strengths of this course?

-interesting essignments which helped he learn

Please provide specific suggestions as to how this course could be improved.

Assignment 9/10 without extra and fully right. give is more freedom with assignments, not as specific with nethod makes etc., just what it should do

Continue on the back of the page with further comments

Thank you for your comments!



Course: <u>(SC)</u>

Section:

Uni

Instructor: Berc

Comments will be made available to the instructors, after grades are finalized, to assist the instructor in improving instruction and the course. Your comments are intended to be anonymous – no personal identification is necessary.

Wherever possible, please use specific examples or suggestions.

Please enter 'X' in boxes, if applicable

I was satisfied with this course and have no detailed comments.

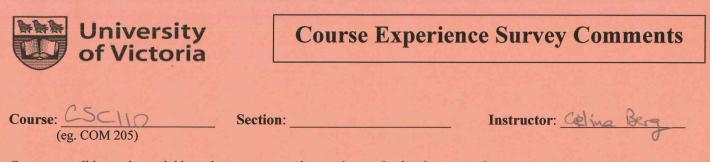
What strengths did this instructor demonstrate that helped you to learn in this course?

Please provide specific suggestions as to how the instructor could have helped you learn more effectively.

What are the main strengths of this course?

Please provide specific suggestions as to how this course could be improved.

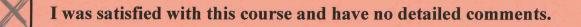
Less focus on methodizing Java API, Ben really shouldn't be test material. More focus on abstract computer science, to serve as a foundation Continue on the back of the page with further comments Thank you for your comments! Del more a drawced courses that do Date of last revision: January 17, 2012 instruct with Java.



Comments will be made available to the instructors, after grades are finalized, to assist the instructor in improving instruction and the course. Your comments are intended to be anonymous – no personal identification is necessary.

Wherever possible, please use specific examples or suggestions.

Please enter 'X' in boxes, if applicable



What strengths did this instructor demonstrate that helped you to learn in this course?

Please provide specific suggestions as to how the instructor could have helped you learn more effectively.

What are the main strengths of this course?

Please provide specific suggestions as to how this course could be improved.

Continue on the back of the page with further comments

Thank you for your comments!